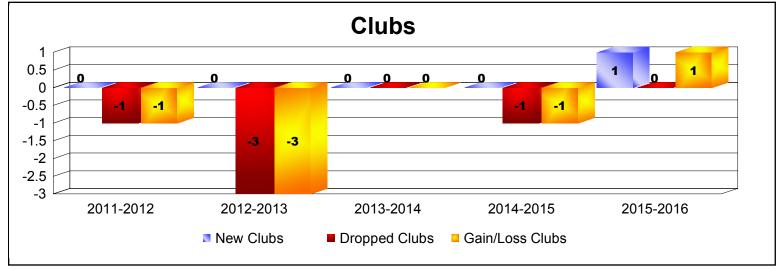
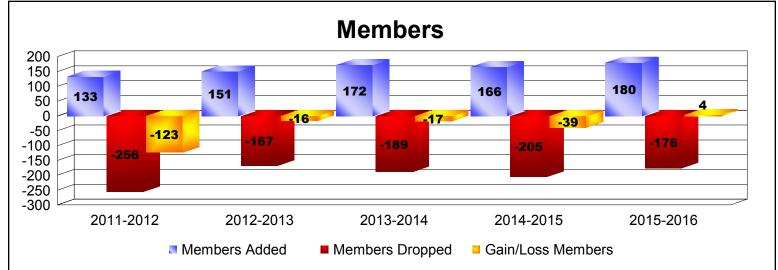
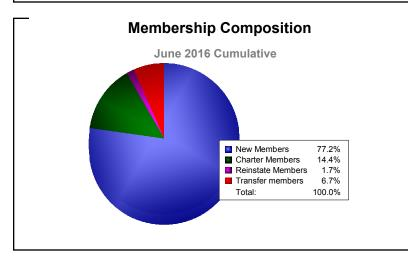
District 24 D

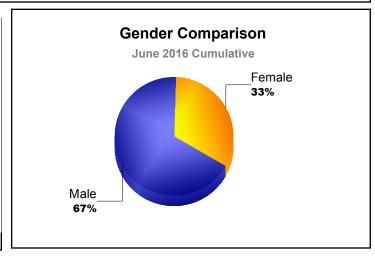
As of June 2016 Cumulative

Year	New Clubs	Dropped Clubs	Gain/ Loss Clubs	New Members	Charter Members	Reinstate Members	Transfer Members	Total Member Added	Total Members Dropped	Gain/ Loss Members
2011-2012	0	-1	-1	114	0	7	12	133	-256	-123
2012-2013	0	-3	-3	129	0	8	14	151	-167	-16
2013-2014	0	0	0	142	9	0	21	172	-189	-17
2014-2015	0	-1	-1	139	4	5	18	166	-205	-39
2015-2016	1	0	1	139	26	3	12	180	-176	4
Average	0	-1	-1	133	8	5	15	160	-199	-38









MBR0065 Page 1 of 1 9/15/2016 10:41:36AM